- 1. Go to myhub.org/home
- 2. Click Create Account in the corner of the screen



3. Sign Up with Stephen F. Austin State University as your institution



Myhub

## Sign Up

 $Select one of the \ 3 \ options \ to \ begin \ creating \ your \ account. \ Please \ note, \ not \ all \ institutions \ participate \ with \ Myhub.$ 

Enter your institution name to see if it participates

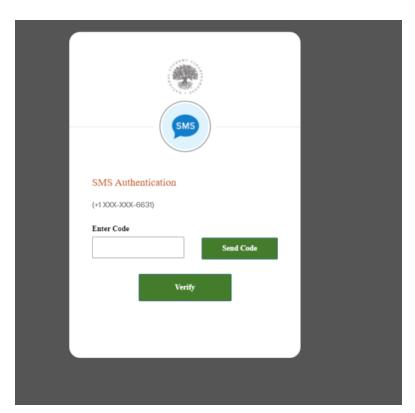
STEPHEN F. AUSTIN STATE UNIVERSITY	Q	Continue

Or

Login using your LinkedIn or Google account.




4. After the account is made choose SMS Authenticator



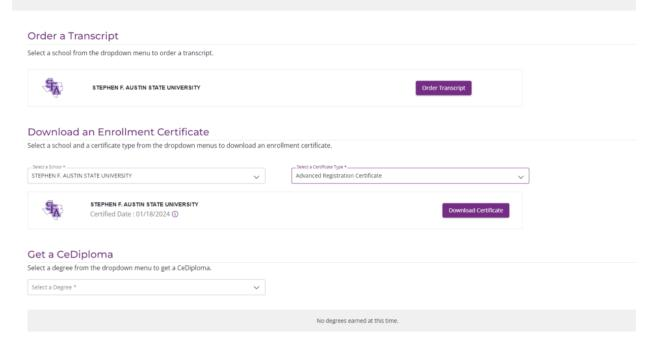
5. Once on the home screen choose <u>Self Service</u>

Hello, Josslyn! Welcome to <u>Myhub</u>



## 6. Click on **Download an Enrollment Certificate**

- a. Select Stephen F. Austin State University as your school
- b. Select Advanced Registration Certificate as your certificate type



7. Download your certificate

